

A Case report on "DAT Negative AIHA"

National Registry Proforma for PRCA

White blood cells Quiz

Vol. 12, No. 2, April-June 2018





President's Column

Our Dear Colleagues Assalam-o-Alaikum,

My special thanks to all of you for your very welcome response and confidence to Pakistan Society of Haematology. I request to all of you to pray Almighty Allah to Give Health, Courage and Strength to fulfill this obligation.

Alhamdolillah we have finalized the Working Groups of PSH for different sections of Haematology, BMT, Coagulation, Haemostasis and Transfusion Medicine to formulate guidelines, in local prospective for better diagnosis and management of blood diseases. We have started a long awaited dream of haematology



registry for different diseases, Diamond Black fan Anaemia, Fanconi's Anaemia, Glanzman Thrombasthenia, Bernard Soulier Syndrome and Many more diseases. As a first drop of rain, Bone Marrow Transplant Registry have started and we are very thank full to our PSH Rawalpindi/ Islamabad Chapter for their untiring efforts. We have planned to start further registries of haematological diseases, we have formed two new working group of Haematotechnologist and Haem Nursing. We have signed memorandum of understandings and collaboration with International Society of Laboratory Haematology (ISLH) and International Society of Haematology (ISH) and international society for thrombosis and Haemostasis (ISTH), Korean Society of Haematology, KSH has invited PSH delegates to attend International congress of BMT.

We all know this is the era of multi disciplinary team management and evidence based medicine, we need a very close coordination and support of different disciplines for better patient care.

Alahamdolillah we have introduced "PSH Bright Scholarship" for emerging haematologist for training within Pakistan and Abroad, interested PSH member can get full information on PSH website.

With Allah Blessing we have started PSH national Symposiums in different cities and hoping to expand this in others centers as well. Insha-Allah we are going to start PSH Annual updates on different Hematological Diseases and we need your cooperation as facilitators for these events. PSH academic Calander 2018 has been prepared to cover national activities.

Last but not the least, my dear friends the strength of our organization lies in unity. Let us remain united in achieving our goals. Also increase the new memberships of budding haematologist to increase the family of PSH. In think I should stop here and Insha-Allah rest will be discussed in next updates.

With Thanks & Allah Hafiz

Prof. Dr. Nisar Ahmed,

President,
Pakistan Society of Haematology



Join Us

Pakistan Society of Haematology is pleased to announce that our ongoing PSH CMEs are going to increase in the near future. All of our members are invited to organize and participate voluntarily in the workshops, seminars, and other academic activities under the banner of PSH. You all are the stake holders of the society and you only can strive to expand it more and more for the strength of Haematology as a specialty.



For interested members, email your details on psh.org.pk@gmail.com

With Blessing & Thanks,

Dr. Saima Farhan

Secretary Treasures
Pakistan Society of Haematology,
dr_saima99@yahoo.com



About PSH

Pakistan Society of Haematology was formed in 1996 with the aim of promoting advancement of haematology, BMT and transfusion medicine in the country. Presently it has more than 450 members and we all should make efforts to enroll every haematologist in the country. We request all our members to take special interest in extending the membership to all those haematologists around you who have not yet registered with PSH. Website was launched and has been very active in recent past. We are trying to rejuvenate the website "http://www.psh.org.pk. The website would be interactive and provide on line forum for sharing views with other haematologists, and case discussion with the experts. Other features will be facility to download online membership form, newsletter, list and addresses of the members. Hopefully the website will be more operational within this month InshaAllah.

PSH History

Gen Masood Anwar

- 1. PSH was raised as "Pakistan Society of Haematology/Transfusion Medicine (PASHT)" in 1991. A meeting was held at 5 pm on Friday Nov 22, 1991. Professor Dr Mohammad Khurshid, Brig(later Lt Gen) Muhammad Saleem, Dr Khalid Zafar Hashmi, Dr Nasim Siddiqui, and Dr Abdul Hayee attended the meeting as members in presence of Prof A. V Hoffbrand. In this meeting Dr Khurshid presented a brief outlay of the necessity to create such a society. He also pointed out that Dr. Abdul Hayee, Dr. Khurshid, Dr KZ Hashmi and Brig Saleem had met at Bahawalpur and agreed on the general principles that the first meeting would be held along with the International conference of Pathology.
- 2. Though initial work was comprehensive, governing body and meetings of PASHT were not held regularly. In Sept 1994 it was proposed by Gen Muhammad Saleem to meet all PASHT members during Pakistan Association of Pathology (PAP) conference at Quetta. Dr. Muhammad Khurshid in consultation with Gen Saleem, Prof. Abdul Hayee, Dr. Khalid Zafar Hashmi proposed a provisional constitution of PASHT for the discussion in meeting
- 3. Haematologists from all over the country met on Saturday 9th March 1996 at Hotel Pearl Continental Rawalpindi in order to form a society. It was unanimously agreed that official name of society will be "Pakistan Society of Haematology" with official abbreviation of "PSH". It was also decided that until elections for office bearers the society matters will be looked after by a committee as under
 - a. Dr. Muhammad Khurshid
 - b. Dr. Ehsan-ul-Allah
 - c. Dr. Abdul Hayee
 - d. Dr. Khalid Zafar Hashmi
 - e. Dr. Khalid Hassan
 - f. Dr. Masood Anwar will act as Co-ordinator



- 4. A general body meeting of PSH was held at Peshawar on 2nd and 3rd Nov 1996. Election for office bearers were carried out as follow
 - a. Lt. Gen. Muhammad Saleem President
 - b. Prof. Muhammad Khurshid as Vice President
 - c. Dr. Khalid Hassan as Secretary/treasurer

Later in Oct 1997 appointment of vice president was renamed as president elect.

List of past presidents includes

- 1. Prof. Dr. Abdul Hayee
- 2. Prof. Dr. Abdul Khaliq
- 3. Prof. Dr. Muhammad Khurshid
- 4. Prof. Dr. Khalid Zafar Hashmi
- 5. Maj. Gen. Masood Anwer
- 6. Prof. Dr. Khalid Hassan
- 7. Maj. Gen. Suhaib Ahmed
- 8. Prof. Dr. Samina Naeem
- 9. Gen. Muhammad Ayyub

List of past secretaries includes

- 1. Dr. Khalid Hassan
- 2. Maj. Gen. Massod Anwar
- 3. Prof. Fazle-e-Raziq
- 4. Dr. Salman Naseem Adil
- 5. Dr. Shaheena Kauser
- 6. Brig. Nadir Ali
- 7. Maj. Gen. Pervez Ahmed
- 8. Dr. Nadeem Ikram
- 9. Dr. Humera Rafiq
- 10. Brig. Tariq Mehmood Satti
- 5. PSH was registered with Govt of Pakistan on 8th August 1998(RS/ICT/298 dated 8 Aug 1998 as non political and non sectarian body to promote advancement of haematology including transfusion medicine through encouragement of research, teaching and technical methods. The body will also organize scientific meetings, publication of scientific material, and affiliation with other National and international organizations. Members of Governing body included
 - a. Lt. Gen. Muhammad Saleem as President
 - b. Dr. Khalid Hassan as General secretary
 - c. Dr. Birgees Mazhar Qazi as member
 - d. Dr. Waseem Iqbal as member
 - e. Dr. Hassan Abbas Zaheer as member
 - f. Dr. Mobina Ahsan Dhodhy as member
 - g. Dr. Farah Yasin as member
 - h. Col. Masood Anwar as member

It was also decided that First National conference will be held on 4th Oct 1998. Since then Annual conference is held regularly in all capital cities of Pakistan. The society is publishing a quarterly newsletter and providing a forum to the haematologists all over the country contributing as advisors in haematology, consultants, researchers and mentorship. Currently the Governing body includes

- Prof. Dr. Nisar Ahmed as president
- Gen. Parvez Ahmed as President elect
- Dr. Saima Farhan as Secretary



EXECUTIVE COMMITTEE

New Executive committee was elected during 19th Annual Conference of Pakistan Society of Haematology held at Lahore from 16th-18th February 2017. Following are the office bearers of executive committee.

PRESIDENT

Prof. Dr. Nisar Ahmed 0300-4330196 dr_nisarahmed@hotmail.com

PRESIDENT ELECT

Maj. Gen. Pervez Ahmed 0300-8561288 parvez101@yahoo.com

SECRETARY/TREASURER

Dr. Saima Farhan 0300-2408440 dr_saima99@yahoo.com

MEMBERS

ARMED FORCES

Brig. Ch. Altaf Hussain **Brig.** Maqbool Alam Brig. Saqib Qayyum

ISLAMABAD

Prof. Dr. Ayesha Junaid

PUNJAB

Dr. Muneeza Junaid Dr. Manzoor Hussain Prof. Dr. Arif Hussain

SINDH

Prof. Dr. Muhammad Irfan Prof. Dr. Salman Naseem Adil Dr. Muhammad Nadeem

BALUCHISTAN

Prof. Dr. Chandi Kapoor

KPK

Dr. Shah Taj Khan

AZAD KASHMIR

Dr. Zahida Qasim (Mirpur)

OFFICE ASSISTANT

Mr. Imran Waheed 0322-5181302 itsme.immy@gmail.com

OFFICE ASSISTANT

Mr. Abdul Aleem 0334-4391558 aleemtospeak@gmail.com



NATIONAL PSH COORDINATORS

RAWALPINDI/ISLAMABAD

Brig. Chauhdry Altaf Hussain altaf444@gmail.com 0333-5464272

KARACHI

Prof. Dr. Bushra Moiz bushra.moiz@aku.edu 0300-2160765

LAHORE

Dr. Muneeza Junaid dr.mjunaid10@gmail.com 0333-8029026

QUETTA

Prof. Nadeem Samad drnadeemsheikh@hotmail.com 0300-8380847

PESHAWAR

Prof. Dr. Shah Taj Masood shahtajmasood@yahoo.com 0333-9118335

PSH National Advisory and Steering Committee

- Gen. Muhammad Saleem
- Prof. Abdul Hayee
- Prof. Muhammad Khurshid
- Prof. Abdul Khaliq
- Prof. Khalid Zafar Hashmi
- Gen. Masood Anwar
- Prof. Khalid Hassan
- Prof. Yasmin Lodhi
- Prof. Tahir Jameel Ghazi
- Maj. Qaiser Husnain
- Col. Ghulam Rasool
- Prof. Farzana Amjad
- Prof. Nouman Malik
- Prof. Fozia Butt

- Gen. Suhaib Ahmad
- Prof. Samina Naeem
- Gen. Muhammad Ayub
- Prof. Fazle Raziq
- Prof. Javed Asif
- Brig. Muhammad Amin
- Col. Farooq Khatak
- Dr. Barjees Mazhar Qazi
- Prof. Saeed Ahmed Malik
- Prof. Nighat Yasmin Ashraf
- Brig. Jalil Anwar
- Prof. Waseem Iqbal
- Dr. Syed Iftikhar Abdi
- Brig. Ehsan Alvi

- Brig. Zahoor ur Rehman
- Prof. Luqman Butt
- Brig. Farhat Abbas Bhatti
- Brig. Nadir Ali
- Brig. Muhammad Ashraf
- Prof. Tahira Zafar
- Prof. Zeba Aziz
- Dr. Madoodul Manan
- Prof. Muhammad Hirani
- Prof. Zahoorul Latif
- Dr. Mian Muhammad Sharif
- Prof. Mussarat Niazi
- Prof. Muhammad Saeed Talpur



PSH WORKING GROUP

It is my pleasure to inform you that Haematology in Pakistan is progressing at a fast pace. In the first executive council meeting which was held at Lahore office, the proposal of making working groups was unanimously approved and now has taken up shape. The various working groups with nominated lead person along with members are hereby published.

Whoever wants to be a part of any group is here by advised to get in contact with the lead person.

These working group are as under

Dr. Saima Farhan

Secretary / Treasury PSH

I. Working Group JPSH (Journal of Pakistan Society of Haematology

Lead Person: Prof. Dr. Khalid Hassan

Cell: 0333-5178210

Email: kh_pims@yahoo.com

• Members:

- Prof. Dr. Shahida Mohsin
- o Dr. Bushra Moiz
- o Dr. Nadeem Ikram
- o Brig. Nadir Ali
- o Dr. Anum Wasim

II. Working Group Blood & Marrow Transplant

Lead Person: Maj. Gen. Parvez Ahmed

Cell: 0300-8561288

Email: parvez101@yahoo.com

• Members:

- o Maj. Gen. Tariq Mehmood Satti
- o Prof. Dr. Salman Naseem Adil
- o Brig. Qamar-un-Nisa Chaudhry
- o Dr. Saima Farhan
- o Col. Mehreen Ali

III. Working Group Academic/ Curriculum Development:-

Lead Person: Gen. Saleem Ahmed Khan

Cell: 0333-7816441

Email: saleem003@hotmail.com

• Members:

- o Maj. Gen. Parvez Ahmed
- o Prof. Dr. Salman Naseem Adil
- o Prof. Dr. Nisar Ahmed
- o Dr. Bushra Moiz
- o Brig. Nuzhat Salamat
- o Dr. Shah Taj
- o Dr. Saima Farhan

IV. Working Group Scholarship and Financial Aid:-

Lead Person: Brig. Nuzhat Salamat

Cell: 0321-8514354

Email: nuzhatsalamat@yahoo.com

• Members:

- o Dr. Lubna Zafar
- o Dr. Muneeza Junaid
- o Dr. Saima Farhan
- o Dr. Tariq Ismail

V. Working Group Transfusion Medicine:-

Lead Person: Brig. Maqbool Alam

Cell: 0321-5196521

Email: maqboolalam448@hotmail.com

• Members:

o Prof. Dr. Hassan Zaheer Abbas

o Dr. Saba Jamal

o Dr. Ayesha Junaid

o Dr. Zahida Qasim

o Dr. Manzoor Hussain

o Dr. Saima Farhan

Dr. Nazish Saqlain

VI. Working Group Paediatric Haematology:-

Lead Person: Prof. Dr. Nisar Ahmed

Cell: 0300-4330196

Email: dr_nisarahmed@hotmail.com

• Members:

o Lt. Col. Tariq Ghafoor

o Dr. Aslam Shaikh

o Dr. Tooba Fateen

o Dr. Faiza Rafiq

VII. Working Group of Coagulation Medicine:-

Lead Person: Brig. Ch. Altaf Hussain

Cell: 0333-5464272

Email: altaf444@gmail.com

• Members:

o Prof. Dr. Mona Aziz

o Prof. Dr. Samina Amanat

o Prof. Dr. Arif Hassan

o Brig. Saqib Qayyum

o Dr. Naghmana Mazhar

o Dr. Javeria Fatima

VIII. Working Group Benign Haematology:-

Lead Person: Prof. Dr. Muhammad Irfan

Cell: 0300-8270189 Email: Irfan6697@gmail.com

• Members:

o Prof. Dr. Nadeem Samad Shaikh

o Prof. Dr. Mubeena Dhodi

o Prof. Dr. Ayesha Ehsan

o Dr. Usman Shaikh

o Col. Nighat Shahbaz

IX. Working Group Malignant Haematology:-

Lead Person: Maj. Gen. Tariq Mehmood Satti

Cell: 0336-4243525

Email: tariqsatti@yahoo.com

Members:

o Dr. Nadia Sajid

o Col. Nighat Shahbaz

o Dr. Muhammad Idrees

o Dr. Irum Iqbal

o Dr. Hayat-ul-Allah

X. Working Group Molecular Haematology:-

Lead Person: Maj. Gen (R). Suhaib Ahmed

Cell: 0333-56231478

Email: suhaib955@hotmail.com

• Members:

Dr. Jaweria Ejaz

o Dr. Bibi Kulsoom

o Col. Muhammad Naeem

o Dr. Saima Mansoor

o Dr. Ayesha Khalid



XI. Working Group Immunophenotyping:-

Lead Person: Dr. Asad Hayat

Cell: 0301-8469399

Email: asadhayat@skm.org.pk

• Members:

o Dr. Imran Nazeer

o Dr. Sajjad

o Dr. Natasha Alvi

o Dr. Ayesha Imran

XII. Working Group appropriate and sensible use of resources and investigation:-

Lead Person: Prof. Dr. Mona Aziz

Cell: 0333-4271736

Email: monaakhlaq@hotmail.com

Members:

o Dr. Anum Wasim

o Dr. Amreen Hamid

o Dr. Asma Sadia

o Dr. Sadia (LNH)

o Dr. Sarwar

XIII. Working Group Lab Accreditation standards:-

Lead Person: Dr. Tariq Mehmood

Cell: 0321-4642978 Email: tariqm@skm.org.pk

• Members:

o Prof. Dr. Ayesha Juanid

o Col. Ghulam Rasul

o Dr. Rabia Ahmed

o Dr. Fouzia Tabassum

SCHEDULE OF PSH MONTHLY MEETING

City	Coordinator Name	Date	Time
Lahore	Dr. Muneeza Junaid	2 nd Tuesday of the Month	09:00am to 10:00am
Karachi	Dr. Bushra Moiz	Last Friday of the Month	08:00am to 09:00am
Quetta	Prof. Nadeem Samad Shaikh	Last Friday of the Month	09:00am to 10:00am
Rawalpindi/ Islamabad	Brig. Ch. Altaf Hussain	Last Thursday of the month	03:00pm to 05:00pm
Peshawar	Dr. Shah Taj Khan	3 rd Thursday of the month	1200pm to 01:00pm





HAEMCOEN 2018

BLOOD MARROW

The Conference Diary 20th PSH Annual International Conference 2018
By Lt Col (R) Mehrukh Naseem

FBMTC/NIBMT had the honour & responsibility of organizing the HAEMCON-2018 "20th PSH Annual International Conference from 1st to 4th March, 2018 at Pearl Continental Hotel, Rawalpindi. Speakers included renowned haematologists from Pakistan as well as around the world.

Opening Ceremony:

Surgeon General of Pakistan Army **Lt Gen Zahid Hamid** was the Guest of Honour at the Opening Ceremony marking the start of the Conference. The event, ably hosted by **Lt Col Mehreen Ali Khan**, started with Talawat and National Anthem.







This was followed by the Welcome Address by the Chairperson, **Maj General Tariq Mahmood Satti**, Commandant AFBMTC/NIBMT Rawalpindi, and a speech by President PSH, **Professor Dr Nisar Ahmed**.

Keynote Lecture "Haematology in Pakistan - Challenges and The Way Forward" was delivered by **Maj Gen Parvez Ahmed, HI(M) (R)**. Whereas, **Professor Dr Muzaffar Hussain Qazilbash** from Houston, USA presented Razi Lecture on "New Developments in Immunological & Cellular Therapy for Haematological Malignancies".







Surgeon General addressed the attendees, and the formal inauguration of Scientific Exhibition took place, followed by a sumptuous dinner.







Registration

Registration for attending started weeks in advance and continued till the final day of the conference. The process was a well-organized affair, where 500 plus participants were issued Registration Cards, Lunch & Gala Dinner tokens and souvenir Laptop bags with required literature & other mementos.





Scientific Exhibition:

A scientific exhibition was also organized during the conference. Many pharmaceuticals companies put up colourful stalls displaying latest electro-medical equipment and information regarding various drugs used in patients suffering from blood diseases.



The Second and Third Day had 3 sessions each, interspersed with tea and lunch. Each session comprised talks by the experienced haematologists, local and international, and was made more lively and interesting by holding of a lucky-dip event at the end. Thus, the young doctors were rewarded not only by gaining valuable insight and knowledge but also by the chance of winning a Tablet!!

DAY 2 Friday, 2nd March 2018

Scientific Session-I

Bone Marrow Failure & MDS

Chair

Nisar Ahmed

Co-Chair

Syed Kamran Mahmood

Moderator

Raheel Iftikhar



"Childhood Bone Marrow Failure"
Atifa Suhaib
Professor of Pathology
Holy Family Hospital, Rawalpindi,
Pakistan

"Ch

"Changes in the Management of Aplastic Anaemia"

Judith Marsh

Department of Haematological Medicine
King's College Hospital,

Denmark Hill, London, UK

"MDS in Pakistan: Clinicohaematological Characteristics, Cytogenetic Profile and Risk Stratification"

Ch Altaf Hussain

Classified Haematologist AFIP, Rawalpindi, Pakistan



"Epidemiology of Aplastic Anaemia in Northern Pakistan: A Study of 1324 Patients" Qamar Un Nisa Chaudhry Consultant Haematology &

BMT Physician AFBMTC/NIBMT, Rawalpindi, PK

"Myelodysplastic Syndromes"
Austin Gladston Kulasekararaj
Consultant Haematology
King's College Hospital,
Denmark Hill, London, UK



"The T System: Telomere and Telomerase Complex Role in Bone Marrow Failure Syndrome"

Sadia Rehman

Institute of Biomedical and Genetic Engineering, Islamabad, Pakistan



DAY 2 Friday, 2nd March 2018

Scientific Session-II

Stem Cell Transplantation

Chair

Parvez Ahmed

Co-Chair

Tariq Ghafoor

Moderator

Jehanzeb Ur Rehman



"Molecular Pathology Advances in Bone Marrow Transplant and Gene Therapy"

Rizwan C. Naeem

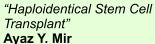
Director Molecular Pathology Albert Einstein College of Medicine and Montefiore Medical Center, Bronx, NY



"Stem Cell Transplantation: Novel Applications"

Muhammad Saif

Consultant Haematologist Department of Clinical Haematology, Manchester Royal Infirmary, Manchester, UK



Chief, Haematology & Oncology Director, Bone Marrow & Stem Cell Transplant, Shifa International Hospital, Islamabad, Pakistan



"BMT for Thalassemia" Lawrence B. Faulkner Pediatric Hematologist-Oncologist & BMT Specialist Medical Coordinator. Cure2Children Foundation Florence, Italy



"Allogeneic Stem Cell Transplant in Aplastic Anaemia"

Salman N. Adil Professor & Consultant

Haematologist Aga Khan University Hospital, Karachi, Pakistan



DAY 2 Friday, 2nd March 2018

Scientific Session-III

Hemostasis & Thrombosis

Mohammad Ayyub

Co-Chair

Nadir Ali

Moderator

Tariq Azam Khattak



"Thrombocytopenia in Tertiary Care"

Syed Muhammad Irfan

Head of Haematology & Blood Bank, Liaquat National Hospital & Medical College.

Karachi, Pakistan

Abu Dhabi, UAE



"Testing for Coagulation Factor Deficiencies: Practical Considerations' Catherine P. M. Hayward

Professor, Pathology & Molecular Medicine, McMaster University, Head of Coagulation, Hamilton Regional Laboratory Medicine Program, Hamilton, Canada



"Thrombotic Thrombocytopenia Purpura (TTP)"

Gina Zini

Professor of Hematology
Director of Blood Bank & Director of UNICATT Cord Blood Bank Università Cattolica del S. Cuore Rome, Italy



"Evaluation of Thrombophilia" Saleem Ahmed Khan Professor of Haematology & Principal Army Medical College, Rawalpindi, Pakistan



"Glanzman Thromboasthenia" **Muhammad Faisal Khanani Division Chief** Hematology/Oncology PEDS Clini - Medical Affairs Tawam Hospital



"Management of Hemophilia" Khalid Z. Hashmi Consultant Haematologist Sindh Institute of Urology and Transplantation (SIUT) Karachi, Pakistan



DAY 3 Saturday, 3rd March 2018

Scientific Session-VI

Transfusion Medicine

Chair

Atifa Shuaib

Co-Chair

Syed Kamran Mahmood

Moderator

Muhammad Sajid Yazdani



"Training in Transfusion Medicine in Pakistan" Nuzhat Mushahid Associate Professor of Pathology PNS Shifa Hospital Karachi, Pakistan



"Haemovigilance in Developing Countries" Ghulam Nabi Kakepoto Consultant Haematologist University Hospital of North Midlands, UK



"Proxysmal Nocturnal
Haemoglobinuria"
Shahtaj Masood
Assistant Professor of
Haematology Hayatabad Medical
Complex. Peshawar, Pakistan



"Antibody Identification: To Resolve Incompatible Crossmatch Cases" Mqbool Alam Consultant Haematologist & Commandant AFIT, Rawalpindi, Pakistan



"Centralized Blood Banking in Pakistan - An update" Saba Jamal Consultant Haematologist Director Indus Hospital Blood Centre. Karachi, Pakistan



"Laboratory Standardization in Haematology Practice"
Ayesha Junaid
Consultant Haematologist
Incharge Blood Bank,
Shifa International Hospital
Islamabad, Pakistan

DAY 4 Sunday, 4th March 2018

Scientific Session-VII

Leukaemia

Chair

Khalid Hassan

Co-Chair

Nadeem Ikram

Moderator

Mehreen Ali Khan



"Role of Molecular & Cytogenetic Testing in Haematological Malignancies" Muhammad Nadeem

Consultant Haematologist & Head of Department of Pathology The Cancer Foundation Hospital Karachi, Pakistan



"Management of Acute Myeloid Leukaemia in 2018" Kamran Rashid Consultant Oncologist Program Director, Bone Marrow Transplant Shifa International Hospital Islamabad, Pakistan



"Role of Stem Cell Transplant in Chronic Myeloid Leukemia" Tariq Mahmood Satti Consultant Haematologist & Commandant AFBMTC/NIBMT Rawalpindi, Pakistan



"Childhood Acute Lymphoblastic Leukaemia" Zehra Fadoo Professor of Paediatric Haematology & Oncology Aga Khan University Hospital, Karachi, Pakistan





"T315I Mutation Screening in Leukaemia Patients-Resolution to A Clinical Problem with Imatinib" Nusrat Saba Institute of Biomedical and Genetic Engineering Islamabad, Pakistan



DAY 3 Saturday, 3rd March 2018

Scientific Session-IV

Myeloma & Lymphoma

Chair

Suhaib Ahmed

Co-Chair

Muhammad Ayaz Mir

Moderator

Tariq Azam Khattak



"Training in Transfusion Medicine in Pakistan"
Abdul Hameed
Clinical Haematologist
Ittefaq Hospital (Trust).
Lahore, Pakistan

"Updates in the Management of DLBCL" Neelam Siddique Consultant Medical Oncologist Shoukat Khanum Memorial

Cancer Hospital and Research Centre. Lahore, Pakistan

"Paediatric Hodgkin Lymphoma - A Single Centre Study" Tariq Ghafoor Consultant Paedriatic Oncologist AFBMTC/NIBMT. Rawalpindi, Pakistan



"Challenging Cases in Multiple Myeloma" Tariq Shafi Consultant Haematologist Darent Valley Hospital, Dartford, UK



"Building of Primary Immune Deficiency Disease Centre in Pakistan"

Farrukh R. Sheikh

Consultant & Program Director Allergy & Immunology King Faisal Specialist Hospital & Research Centre Riyadh, KSA



"CAR T Cell in NHL"
Umar Farooq
Clinical Assistant Professor
Division of Hematology, Oncology
and Blood & Marrow
Transplantation University of Iowa
Iowa, USA

DAY 3 Saturday, 3rd March 2018

Scientific Session-V

Red Cell Disorders

Chair

Saleem Ahmed Khan

Co-Chair

Qamar Un Nisa Chaudhry

Moderator

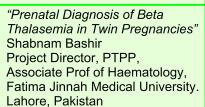
Mehreen Ali Khan



"Pure Red Cell Aplasia (PRCA)"
Nisar Ahmed
Head of Paediatric Haematology,
BMT & Transfusion Medicine
Division, The Children's Hospital,
Lahore, Pakistan



"Laboratory Diagnosis of Anemia"
Giusepe d'Onofrio
Professor of Hematology &
Clinical Pathology Catholic
University Sacred Heart.
Rome, Italy





Acquired Aplastic Anemia"
Mahmoud Al-Jurf
Dy Director Oncology Centre,
Director Adult HSCT Program, Vice President
WBMT, Scientific Director EMBMT King
Faisal Specialist Hospital & Research Centre
Riyadh, KSA

"Management and HSCT of



"Genetic Hemaglobin Disorders in Pakistan" Suhaib Ahmed Professor of Haematology Director Genetics Resource Centre (GRC) Islamabad, Pakistan



"Coincidence of Iron Deficiency / Overload in Beta-Thalassemia Trait" Yasar Yousafzai Khyber Medical University, Peshawar, Pakistan



DAY 4 Sunday, 4	4th March 2018 Scientific	Session-VIII	Free Pa	apers
	a Ahmed Rana Co-Chair	Usman Sheikh	Moderator	Qamar-Un-Nisa Ch
	"Inherited Bleeding Disorders - Experience of A Not-For-Profit Organization in Pakistan (Free Paper)" Shabneez Hussain Consultant Haematologist, Fatim Foundation, Karachi, Pakistan	id		
	"Clinical Efficacy of Recombinant Facor VIII Fc fusion protein in Haemophilia A Patient Receiving on Demand Treatment only, a cross sectional study" Saima Zahir AFIP, Rawalpindi, Pakistan			ib Hospital,
	"Frequency of NRAS & KRAS Mutations in Newly Diagnosed AML Patient" Sidra Barlas AFIP, Rawalpindi, Pakistan		Chromosome Nazia Hafeez	of Pathology LUMHS
	"Frequency of CMV Infection & Outcome of Antiviral Therapy in Patients Undergoing Allogeneic HSCT" Raheel Iftikhar AFBMTC/NIBMT. Rawalpindi, Pakistan		<i>Clinico-Patho</i> <i>CLL"</i> Ali Ahmed	of Deletion 13q with blogical Features in bindi, Pakistan
	"Diagnostic Accuracy of CareSta. G6PD Biosensor Analyzer for Th Screening of G6PD Deficiency" Khadija Iftikhar AFIP, Rawalpindi, Pakistan		Reactive HBs Department of Jamshoro" Sadia Shame	
	<i>"HSCT Experience in Rare Inherited Disorder at AFBMTC"</i> Tariq Azam Khattak AFBMTC/NIBMT, Rawalpindi, Pakistan		Function Disc Experience" Saira Irum	of Inherited Platelet orders: AFIP oindi, Pakistan
DIB COL	"Genetics, Immunological and Epidemiological Characterization of Aplastic Anaemia Patients in Pakistan" Zaineb Akram AFBMTC/NIBMT, Rawalpindi, Pakistan		of Laboratory Among Parai Aatika Malik	Attitude and Practices Attitude and Practices Safety Measures Medical Staff SHOSpital & ICH Stan



HAEMCON-2018

Acknowledgment



n behalf of Commandant AFBMTC/NIBMT Maj Gen Tariq Mahmood Satti and his team we would like to acknowledge our colleagues who spared their precious time to provide invaluable suggestions and helped us in making HAEMCON-2018 a big success.

Thank you for the guidance and support in our undertaking to host this prestigious event.

Our special thanks to Brig Ch Altaf Hussain and Brig Maqbool Ahmed for their contribution in generating financial resources and fine tuning the scientific program.







6th PSH National Symposium Peshawar



The 6th National Pakistan Society of Haematology Symposium was arranged on 9th and 10th May 2018 in Peshawar. Hayatabad Medical Complex was privileged to arrange a two days heamotology symposium in Peshawar. The hard work of Professor Dr. Shah Taj and her team with guidance of Professor Dr Fazl-e-Raziq paid off. The distinguished haematologists participated from various cities across Pakistan including participants from other specialties.

The venue for the symposium on 9th May, 2018 was Khyber Girls Medical College, Peshawar. The program began with the recitation of the Holy Quran, followed by the participants standing in the honor of the Pakistan national anthem.

The program formally began with a welcome note by Prof. Dr. Shahtaj Khan, In charge of Hematology Department, Hayatabad Medical Complex. She welcomed and thanked the president PSH Prof. Dr Nisar Ahmad, Head of Haematology, The Children's Hospital and ICH, Lahore to have selected Peshawar as their venue for the symposium.

She thanked and welcomed all the distinguished haematologists and participating guests. After the welcome note, Prof. Dr. Nisar Ahmad, Professor of Paediatric Haematology, BMT & Transfusion Medicine, President, PSH was asked to address the audience and enlighten about the objectives of Pakistan Society of Haematology (PSH) and its upcoming ventures. He threw light on the positive and effective role of PSH in raising the standards of haematology in Pakistan. He also announced opportunity of foreign scholarships for the heamatologists in order to enhance the skills.

The chief guest Prof. Dr. Rafiullah, Dean, Rehman Medical Complex, Peshawar also addressed the participants and congratulated the team for arranging a symposium of international standard and hoped for more such events in the future.

The guest of honor Prof. Dr. Noor Wazir, Head of Medicine, Dean, Khyber Girls Medical College also gave his encouraging remarks on the event and suggested the collaboration of diagnostic and clinical field is an important.

Afterwards, the President PSH, Chief guest, guest of honor, Secretary PSH, focal person / host, Prof. Dr Shah Taj, Prof Dr. Fazle Raziq and event organizers Associate Prof. Dr. Khalid Khan, Associate Prof. Dr. Ashraf Khan, Assistant Prof. Dr. Saiqa were awarded with shields.







The scientific session of symposium began with the presentation of iconic figure in haematology, Major General Pervez Ahmed, Consultant Clinical Haematologist BMT, Quaid-e-AzamInternational Hospital, Islamabad who presented "Blood transfusion in the Immunocompromised in bone marrow recipients".

The topic was well prepared and received by the participants. After such great words of wisdom tea break was announced and the second scientific session began after tea break the following marvelous speakers who had full command on their topic and gave very elaborative views, presented their talks, explained the topic very well keeping in view the graduate and postgraduate of other field they tried to answer the queries very effectively. Brigadier Dr. Maqbool Alam - Commandant AFIT, Rawalpindi - " Errors in Transfusion Medicine" Prof. Dr. Muhammad Irfan - Haematology, Liaqat National Hospital, Karachi - "Platelets: To Transfuse or Not to Transfuse"

Prof. Dr. Tahir Sultan Shamsi - Heamatology, NIBD, BMT, Karachi - "Management of Idiopathic Thrombocytopenic Purpura" Dr. Saima Farhan - Assistant Professor Haematology, Children's Hospital and ICH, Lahore-"Diagnostic Approach to Coagulation Disorders" After the lunch break the scientific session resumed with the speakers. Prof. Dr. Muhammad Irfan - Haematology, Liaqat National Hospital, Karachi - "Benign White Blood Cell Disorders" Dr. Muhammad Bilal Abid - Fellow, Neurobehavioral Pediatrics, Children's Hosp & ICH, Lahore-"Neurobehavioural Disabilities in Early Childhood, Early Identification, Early Intervention, Better Outcomes"

It was a very good presentation and it helped audience understand different behavior displayed by children how to pick them, diagnose and then properly manage them. The commemorative shields were distributed among the speakers for their words of wisdom. The vote of thanks was delivered by Associate Prof. Dr. Khalid Khan. The first day came to an end with hope and excitement of meeting the next day for continuation of symposium.

In the evening, a very nice program was arranged to entertain the guests and to show the hospitality of KPK hematologists. The guests and participants were taken to the Bala Hissar Fort via bus. The ambiance was very well commendable by everyone and they enjoyed the city sights. The Bala Hisar Fort stood tall in the middle of city and welcomed with its ultimate dignity. A tour guide explained the history of the fort to the guests and then gave a very nice tour of the fort, showing the museums with well preserved heritage. The guests enjoyed the cool breeze, the view of city from fort and a beautiful sunset followed by high tea.

After the historical visit, everyone enjoyed delicious food at the finest restaurant 'SHIRAZ RONAQ'. The guests enjoyed a variety of continental, Chinese dishes and local specialties. The memorable evening came to an end by bidding farewell till tomorrow.



On the 10th May,2018, a new hope with all participants and guests making it on time to REHMAN MEDICAL INSTITUTE Auditorium with zeal. The program began with recitation of Holy Quran and honoring the national anthem. Afterwards Prof. Dr. Fazle Raziq welcomed the participants and showed his gratitude to PSH for providing platform for exchange of information related to hematology. The first scientific session began. The following speakers spoke with command.Dr. Muneeza Junaid - Associate Professor of Haematology, Sahiwal Medical College, Sahiwal-"Myeloproliferative Neoplasms"





Dr. ToobahFateen - Consultant Haematologist-Children's Hospital ICH, Lahore - "Red Blood Cells"

All speakers engaged the audience and replied to many of the queries to clarify the concepts.

The tea break was announced and after that second scientific session began. The following speakers made full effort in ensuring the students understood the technicalities in diagnostic haematology.

Professor Abid Jameel - Oncology Department - Hayatabad Medical Complex, Peshawar-"Frontline and Subsequent Treatment Decision in Chronic Myeloid Leukemia" Dr. Asad Hayat - Consultant Pathologist, Shaukat Khanum Memorial Cancer Hospital - Lahore "Flow Cytometry" Dr. Muneeza Junaid - Associate Professor of Haematology, Sahiwal Medical College, Sahiwal-"Diagnostic Approach to Hemolytic Anemia"

Lunch break was enjoyed by the participants who also registered for the Pakistan Haematology Society and availed the book regarding hemoglobinopaties in patients in Pakistan. Everyone joined in the auditorium following the lunch break to attend a very motivating lecture by Dr. Saba Jamal. It was a thought provoking lecture and gave hope to all hematologists that with dedication one can can achieve the impossible.

Dr. Saba Jamal - Director Indus Hospital - Blood Center - Karachi "Scenarios and Challenges in Blood Banking"

The second day symposium ended with a vote of thanks by Dr. Shahtaj Khan and Prof. Dr. Fazle Raziq, who thanked the President PSH for the opportunity to host the symposium. They thanked the participants and audience for the attentive attendance. They acknowledged the hard work of the postgraduate trainees in making the 6th National Pakistan Society of Haematology symposium a great success.



12th FCPS Haematology Course

12th PSH Haematology Intensive course Section of Hematology and Transfusion Medicine Department of Pathology Aga Khan University

FCPS is regarded as the highest degree achieved by the doctors in any specialty in Pakistan.

It is always scary for students to appear in the exams, one comes across it very often. One way to manage exam stress is to do crash courses that help students in revising their course syllabus and give them a quick revision. Pakistan society of Haematology (PSH) have been arranging such intensive courses for the last 12 years which help students across the country and this time it was arranged in Section of Haematology and transfusion medicine, Department of Pathology and transfusion medicine, Aga Khan University Karachi on 21st -22nd February 2018. Residents-on-training from different institutes of the country participated in the course. Dr Natasha Ali, Assistant professor at Aga Khan University Hospital (AKUH), Karachi coordinated and organized the course.



Group photo of participants and speakers during 12th PSH Haematology Intensive course held at Aga Khan University Karachi



It was a two-day event which included different sub-sections of Haematology. Day 1 comprised of two sessions. Session 1 started with welcome address by Prof. Dr. Salman Naseem Adil, Aga Khan University. The first learning session was on morphology in haematological malignancies by Major General (retd) Parvez Ahmed from Armed Forces Institute of Pathology (AFIP) Rawalpindi.

Immunophenotyping by flowcytometry is considered as an important and essential diagnostic tool in malignant haematology. It is mandatory for students to learn basic principles and panels for proper diagnosis of common malignant haematological disorders. Dr Arsalan Ahmed, Assistant professor in Section of Histopathology at Aga Khan University gave a formal and very useful presentation. At the end, he discussed interactive cases from flowcytometry enabling participants to understand the diagnosis. This was particularly appreciated by those residents whom institutes lack this facility.

Prof. Dr Nisar Ahmed, Professor of Paediatric Haematology, BMT & Transfusion Medicine, The Children's Hospital and Institute of Child Health, Lahore started session two of day 1 with diagnosis of haemoglobinopathies. He also briefed the residents regarding how to take practical exams in FCPS part II and provided them with useful pedagogy for written/ practical exam. Prof. Dr. Bushra Moiz, Professor of Haematology at Aga Khan University had an interactive session on diagnosis of haemolytic anemia with a focus on autoimmune hemolytic anemia. She discussed at length the serological diagnosis in a blood bank for such cases. Major General (Retd) Parvez Ahmed (AFIP) discussed bone marrow failure in an interactive session.



Quality assurance (QA) and quality control (QC) is an integral part of diagnostic haematology without which tests cannot be performed and results cannot be reported to patients. Quality assurance sessions included application of West guard rules, assessment of external quality control data and assessment of internal quality control data. After formal presentation on QA and QC by Dr Muhammad Shariq, Assistant Professor at Aga Khan University, participants were given practice questions. The session was well attended and appreciated by all the participants.

Day 2 included important topics from transfusion medicine and hemostasis followed by practice sessions. Prof. Dr. Muhammad Irfan, Professor of Haematology from Liaquat National Hoapital, Karachi gave lecture on Thrombocytopenias. This was followed by a very important topic on ABO blood group discrepancies by Brig. Nuzhat Salamat of PNS Shifa Hospital Karachi, followed by a lecture on Interpretation of antigram presented by Dr Farheen Karim, Assistant Professor of Aga Khan University. She emphasized interpretation of antibody screening and identification and gave practice antigrams to the participants for self-learning.

There was also a lecture on approach to a patient with bleeding disorders given by Dr Muhammad Usman Shaikh, Associate Professor at Aga Khan University Karachi.

Coagulation section focused on case discussions and interpretation of coagulation tests like thrombophilia screening and work up of anti-phospholipid syndrome. Dr. Anila Rashid, Assistant Professor, Aga Khan University discuss diagnosis of inherited thrombophilia with its pitfalls. This was followed by discussion of cases concluding day 2 of the course.

At the end, Prof. Dr. Nisar Ahmed and Professor Dr Afia Zafar (Chair of department of Pathology and Laboratory Medicine, AKUH) distributed the certificates of participation to all attendees.



PSH Monthly Meeting (Lahore Chapter) at CH&ICH

The PSH Monthly meeting Lahore was held in The Children's Hospital and Institute of Child Health, Lahore on Tuesday, 20th March, 2018.

Two interesting cases were presented, the first one on Acquired Pure Red Cell Aplasia, by Dr. Ayesha Khanum final year resident of The Children's Hospital, Lahore and the next one on Primary Immunodeficiency/ Severe Combined Immunodeficiency by Dr. Asma Mehmood final year resident of The Children's Hospital, Lahore. Both cases were elaborately presented. This was followed by a collaborative discussion on PSH goals and upcoming academic events by Prof. Dr. Nisar Ahmed, Professor of Paediatric Haematology, BMT and Transfusion Medicine, The Children's Hospital and Institute of Child Health, Lahore. The meeting proved to be an excellent opportunity of learning various practical and clinical aspects for the Young Haematologists.













Psh Monthly Meeting Lahore Chapter at UHS

The PSH Monthly meeting Lahore was held in University of Health Sciences, Lahore on Tuesday, 10th April, 2018. It was organized by Prof. Dr. Shahida Mohsin, Dr. Nazish Mazari and their team of trainees. The meeting started with the recitation of Holy Quran and was followed by a case presentation of pain abdomen and melena by Dr. Umer Naseem, Student of M.Phil Haematology. He accurately presented the clinical feature and management of Paroxysmal Nocturnal Haemoglobinuria (PNH). The next case was presented by Dr. Zaeema Najeeb Student of M.Phil Haematology. It was a case of Menorrhagia and well described. The two clinical cases were followed by a short presentation on mixing studies procedure which proved to be very beneficial for Young Residents.







The meeting was concluded after a healthy discussion and a short question answer session by Prof. Dr. Nisar Ahmed, Prof. Dr. Shahida Mohsin, Dr. Ayesha Imran and others.





Psh Monthly Meeting Lahore Chapter at FMH

The PSH Monthly meeting Lahore was held in Fatima Memorial Hospital, Lahore on Tuesday, 22^{nd} May, 2018. Despite the Holy Month of Ramazan, the attendance of the participants as well as senior hematologists was commendable. Two interesting cases were presented, the first one on Chronic Lymphocytic Leukemia, by Dr. Sidra Hassan resident of Shaikh Zayed Hospital, Lahore and the next one on Thrombotic Thrombocytopenic purpura by Dr. Fatima Zahra resident of Mayo Hospital, Lahore. Both cases were elaborately presented. This was followed by a short presentation on Karyotyping procedure which proved to be equally interesting. The meeting was followed by a healthy discussion by Prof. Dr. Nisar Ahmed, Prof. Dr. Samina Naeem, Prof. Dr. Ayesha Ehsan and Dr. Tariq Mehmood. The meeting proved to be an excellent opportunity of learning various practical and clinical aspects for the Young Haematologists.











Case Report

DAT Negative Autoimmune Hemolytic Anemia In A Middle Aged Morbid Male

Dr. Shazia Yaseen, Dr. Javaria Fatima, Prof. Dr. Nisar Ahmed, Department of Haematology, Transfusion Medicine and Bone Marrow Transplant Unit, Children's Hospital, Lahore

Abstract

DAT Negative Autoimmune Hemolytic Anemia is a type of hemolytic anemia in which the standard direct antiglobulin reaction (Coombs test) is negative but a confirmatory test indicates that the red cells are opsonized with concerned antibody. If there is clinical evidence of hemolysis but DAT remains negative, a more sensitive technique should be used for further investigation.

Key words: Autoimmune hemolytic anemia, Coombs test.

Introduction:

Autoimmune Hemolytic Anemia (AIHA) is a relatively uncommon disorder that occurs due to presence of IgM, IgG or complement antibodies against the red cell antigens. The severity of clinical features is according to degree of hemolysis and varies among patients which depends upon the characteristic of the antibody. In a proper clinical setup the diagnosis of AIHA is by a positive Coombs test. However, the literature has shown the cases of AIHA in which the standard direct antiglobulin test was negative but the clinical features, degree of hemolysis and confirmatory tests indicate the presence of antibodies coating the red cell membrane.

Case Report:

Patient named ABC, 45 years old morbid obese male, known case of diabetes mellitus, resident of Lahore, referred to Haematology department of Children Hospital on 10th February 2018. He presented with complain of pallor, shortness of breath and generalized weakness for one month. The family history was not significant. On examination he was pale and jaundiced with mild splenomegaly and no lymphadenopathy. CBC counts showed Hb of 7.8g/dl, WBC count of 17.2, and platelets 611. ESR was 90mm after the first hour. Differential count revealed neutrophils 90%, myelocytes 02%, metamyelocytes 02%, lymphocytes 04%, monocytes 01% and eosinophils 01%. No blasts/atypical mononuclear cells were seen. Peripheral smear examination revealed microcytosis, polychromasia, microspherocytes and anisopoikilocytosis. There was prominent neutrophil leukocytosis with many small platelet clumps. Reticulocyte count was 20%. Coombs test was performed twice on different occasions with polyspecific AHG reagent at 4 degrees and 37 degrees by tube method and showed consistently negative DAT. Patient could not afford more sensitive/modified methods of DAT testing. Hence on the basis of clinical and laboratory findings, a provisional diagnosis of DAT negative AIHA was made.

Patient was started on tab. prednisolone 1mg/kg/day. There was dramatic improvement with a rise in Hb to 9.6gm/dl and a reduction in reticulocyte count to 7%. Patient is currently doing well with no requirement of blood transfusion and is receiving maintenance doses of steroids.

Discussion:

Hemolytic anemias depict the peripheral destruction of RBCs as shown by decrease in Hb, reticulocytosis, jaundice and splenomegaly. Hemolytic anemias can be divided into immune and non immune causes. The immune hemolytic anemias can be autoimmune in nature and are usually classified on basis of characteristic of offending antibody such



as warm or cold. The diagnosis of AIHA requires the detection of IgG antibodies or complement on patient RBC membrane. This is identified by a positive direct antiglobulin test (DAT). Warm AIHA is the more common form.

The DAT is based on the principle that non human species immunized with human globulins will form anti human globulin (AHGs). These AHGs can bind to human globulin such as complement and IgG and give positive reaction. In DAT, in vivo sensitization of RBCs is detected.

Evidence has shown that 5-10% of all autoimmune hemolytic anemias are DAT negative. Three basic reasons account for the absence of positive DAT.

- 1. IgG sensitization below the threshold for detection by the commercial antiglobulin reagants.
- 2. Low affinity IgG which can be removed by washing procedure.
- 3. Red cell sensitization by IgA alone and not accompanied by complement fixation and thus not detectable by a commercial antiglobulin reagent that contains anti IgG and anti C3.

In these cases a more sensitive or modified DAT can be used eg the Dia Med DAT gel card which contains a set of monospecific AHG reagents, anti IgG, anti IgA, anti IgM, anti C3d and inert control. As there is no washing phase, this permits detection of low affinity IgG, IgA and IgM antibodies. A gel card can also pick up the rare IgA only autoimmune hemolytic anemia. Regarding management of theses cases, as with the DAT positive AIHA, they respond well to corticosteroids. Cases of patients not responding to steroids or with intolerable side effects, may be offered splenectomy, immunosuppressive drugs, IVIg or plasmapheresis.

In conclusion, DAT negative AIHA needs to be recognized so an early diagnosis can be made or sensitivity of Coombs test enhanced by modification so appropriate therapy can be given to these patients.

References

- Gupta R., S. D. (2008). Coombs negative autoimmune hemolytic anemia: a diagonstic dilemma. *Indian J Pathol Microbiol*, *51*, 571 572.
- Kamasaki, T., Tomonori, & Kajii, T. (2012). Characterization of Direct Antiglobulin test: A study of 154 cases. *Amercian J Hematology, 32* (4), 93 96.
- Kumar, A., Shrestha, D., & Chandra, S. (2013, July). Coomb's Test Negative AIHA. *MJSBH*, 12 (2), 54-56.
- Kumar, P., Kaur, J., & Bagga, R. (2017, Fabruary). A rare case of successfully treated Coombs negative AIHA in pregnancy. *Journal of Clinical and Diagnostic Research*, 11(2), 06-08.
- Natasha Savage, David George, Abdullah Kutlar, Loyd Cook. (2008, August). Coomb's negaline AIHA in a patient with small lumphocytic lymphoma involving bone marrow. *J Lab Medicine*, 39 (8), 465-466.
- Nathani, Agarwal, M, M., & H, P. (2006). AIHA in India: A spectrium of 79 Cases. *Hematology Times*, 11, 73 76.
- Perkins, J., Misleh, J., & Hamm, L. (2013, September). Looking beyond the test. *Amercian J of M. Sciences*, 346 (3), 234-235.
- Salama, A. G. (2015). Clinically and Serologically Misleading Findings Surrounding AIHA. *Transfus Med Hemo therapy, 42*, 311-315.
- Segel G B, L. M. (2014, April). Direct antiglobulin test negative autoimmune hemolytic anemia: a review. *Blood Cells Mol Dis.*, 52 (4), 152-160.



Data Collection Proforma

Alhamd-o-Lillah, under the banner of PSH, we have started a long awaited dream of haematology registry for different diseases, Diamond Black fan Anaemia, Fanconi's Anaemia, Glanzman Thrombasthenia, Bernard Soulier Syndrome and many more diseases.

Following is the registry proforma for Diamond Black fan Anaemia which will be shortly available on PSH website (www.psh.org.ok) and we will be pleased to accept the case entries from various Haematology Centers of Pakistan.

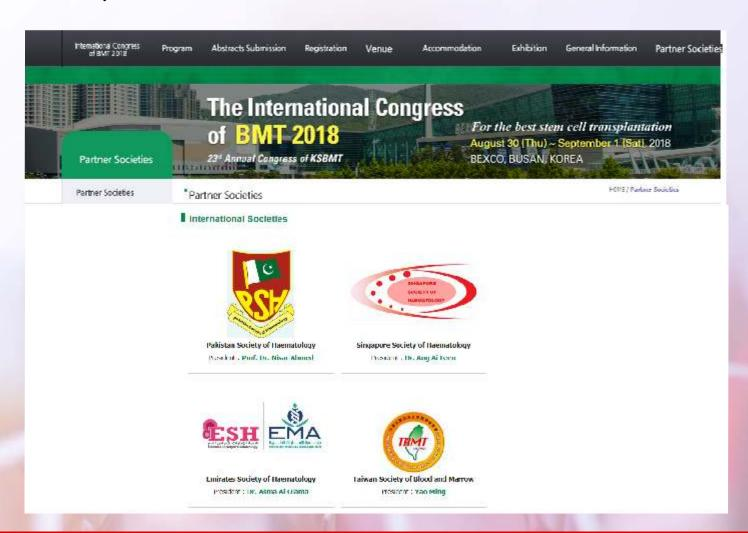
MR Number*	Lab Numbe	er*	Age*		Gende	525	Date*
				Male		e O Female	
Name*				Phone*			
First Name and Las	t Name						
Address*							
History							
H/O Transfusion	H/O Sibling	200	A CONTRACTOR OF THE PROPERTY O			fection	Family History
OYes ○ No	OYes ○ No		OYes O No		OYes ONo OYes O		
Clinical Sign	s and Sym	ptoms					
	1950 0 0 0 0 0 0 0 0 0 0 0 0 0 0 0 0 0 0		enomegaly Lymphadenop		Participant of the second	pathy Congenital Anomalie	
		_	.=:	200 NO			
Investigation	l.						
CBC & Peripheral Film		Retics		Bone Marrow Biopsy			
		12262	8 20 3	40 92922200			
HbF Level		Moleci	ular Gene	tics & ADA L	.evels		



International Societies

With pleasure it is announced, that dream of current officer bearers of PSH to collaborate with other international societies of Haematology for the sake of acquiring new ideas, exchanges of knowledge and networking has taken up the shape and for the first time a delegation of hematologists under the flagship Pakistan Society of Haematology is going to represent Pakistan in upcoming ICBMT 2018 in Busan, South Korea on 30th August to 1st September, 2018. Korean Society Blood and bone marrow transplantation (KSBMT) and the organizing committee has be kind enough to put up the logo of PSH on their web page and is awarding travelgrant to the participants. Hopefully this will be fist raindrop. So keep shining hematologist under the Umbrella of Pakistan Society of Haematology (PSH).

Dr. Saima Farhan, Secretary/Treasurer, Pakistan Society of Haematology (PSH) dr_saima99@yahoo.com







Russian Hematology Association Treacked : Prof. Valory Savehouse Egyptian Society of Hematology & Research Prockett: Prof. Leiza Genomonda



The Thai Society of Hematology Passaint - Prof. Wichai Programoviwal



Malaysian Society of Haematology (MSII) Preschof - Dr. Konnydo Soffice



The Japan Society for Hematopoietic Cell Transplantation (1980T)

President : Shinichiro Okamuto



International Society for Cellular Therapy
(15CT)

Fresident : TOA

Domestic Societies



the Korean Society of Hernatology

energiest - Prof. Dyenning-Jacon Kim



The Korean Society of Pediatric Hematology Occology

Free et - Drof. Throng Nin Rim



The Korean Society of Blood Transfusion

Arcalen - Prof. Sang Sier Voen



Korean Society on Thrombosis and Hemostasis

President - Penf. Mynnights linng

The International Congress of ICEMT 2018 Secretariat

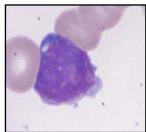
Lot FI, Buthak Bidg., 8-17 Worldougbulk to Sgo. gt., Vlapic gu, Scoul I.21, 941, Korec rett. 1877 (EVI) 4915 (1986: 1935; 1935; 1915) (Haratti offiniosus aggregaticom (1984: Charmanni, king Hin War I) Business (1984)-494-497-498

Terms & Conditions | Privacy Policy



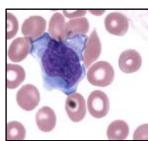
WBC MORPHOLOGY QUIZ

Identify the type of lymphocyte

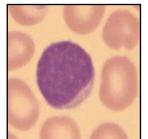


Picture-1

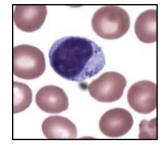
Picture-2



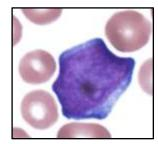
Picture 3



Picture-4

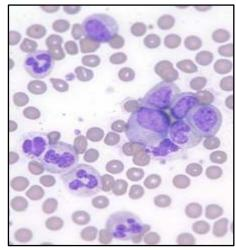


Picture-5

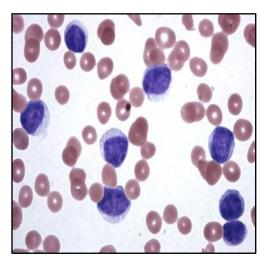


Picture-6

Spot Diagnosis



Picture-7



Picture-8

Answer on page 33



UPCOMING EVENT

NATIONAL

- 1st PSH FCPS Intermediate Module Workshop AFIP, Rawalpindi, Punjab July 9th 10th, 2018
- 7th PSH National Haematology Symposium Bahawalpur, Punjab July 17th, 2018
- 8th PSH National Haematology Symposium Abbottabad, KPK August 18th, 2018
- 1st PSH Haematology Updates Myeloproliferaitive neoplasms CH & ICH, Lahore, Punjab September 12th, 2018
- 9th PSH National Haematology Symposium Larkana, Sindh September 25th, 2018
- 13th FCPS Intensive Course CH & ICH, Lahore Punjab October 10th _ 13th, 2018
- 10th PSH National Haematology Symposium Muzaffarabad, AJK November 17th, 2018
- 11th PSH National Haematology, Symposium Sargodha, Punjab December 15th, 2018
- 12th PSH National Haematology, Symposium Gilgit -Baltistan February 9th, 2019



INTERNATIONAL

- International Society of Blood Transfusion (ISBT), 35th International Congress of the ISBT Toronto, Canada, June 2nd – 6th, 2018<u>http://www.isbtweb.org</u>
- International Society on Thrombosis and Hemostasis (ISTH), SSC Dublin, Education, Innovation, Celebration, Dublin, Ireland on July 18-21, 2018, http://www.ssc2018.org
- The International Congress of BMT 2018
 23rd Annual Congress of KSBMT
 For the Best Stem Cells TransplantAugust 30th (Thu) September 1st (Sat), 2018
 BEXCO, Busan, Korea http://www.icbmt.or.kr
- AABB Annual Meeting
 Boston Convention & Exhibition Center, Boston, Massachusetts, USA
 October, 13th 16th, 2018, http://aabb2018.org

Answers

Picture–1 Reactive Lymphocyte Picture–5 Large Granular Lymphocyte (LGL)

Picture- 2 Small Lymphocyte Picture- 6 Lymphoid Blast

Picture—3 Atypical Lymphocyte Picture—7 Chronic Myelogenous Leukemia Picture—4 Classical Small Lymphocyte Picture—8 Chronic Lymphocytic Leukemia





lowesewer* In growder and solvent for solution for injection Qualitative and quantitative composition estatos galla (activated). I might all terrorisations. Indications: Noo-Sewerf is indicated for the testiment of labeling might of the prevention of belleting into use designing supery or invasion procedures in the following plastest options: injections with congression to be solution of the prevention of the legisla gallactive and supplies with a displaced in the process of a fact of the process of the process

Reference



For complete prescribing information, please contact: Movo Nordisk Pharma (Pvt) Ltd. 113, Shahrah-e-Iran, Cliffton, Karachi, Pakistan. Tel: +92 21 3536 0920, Fax: +92 21 3537 3613 Web: www.novonordisk.pk

Views News

The Pakistan Society of Haematology updates is published on a quarterly basis and is a quick guide to all the happenings in the haematology community. To improve the updates, your comments and suggestions are welcome. We further encourage you to send us write ups and photographs of any PSH event in your city/province and they would be featured in our upcoming updates.

For contact, please refer to our corresponding address.

We hope to hear
from you on regular basis.

This updates was designed and edited by: Dr. Javeria Fatima

CORRESPONDENCE

Dr. Saima Farhan, Secretary PSH

Room-201, Paediatric Haematology, Bone Marrow Transplant & Transfusion Medicine Division, Diagnostic Block,

The Children's Hospital and the Institute of Child Health, Ferozpure Road Lahore. Cell No: +92-300-2408440, Office Ph: +92-42-99231364, Fax: +92-42-9230358,

Email: psh.org.pk@gmail.com, Web: www.psh.org.pk